

Dr Marc Le Groumellec Aquaculture Expert

## Examples of biosecurity in different production systems

Dar es Salaam, Tanzania, 4-6 December 2018



WORLD ORGANISATION FOR ANIMAL HEALTH Protecting animals, preserving our future

### DEFINITION

"Biosecurity is a set of physical and management measures which, when used together, cumulatively reduce the risk of infection in aquatic animal populations at an aquaculture establishment"

### GENERAL PRINCIPLES

World Organisation for Animal Health · Protecting animals, Preserving our future | 3

#### **General principles**

- 1) *Biosecurity plan*, the identified *risks* to be managed, the measures to manage the *disease risks*, required SOPs and monitoring.
- 2) Potential pathways for *pathogenic agents* to be transmitted into, spread within and released from the *aquaculture establishment* must be identified.
- 3) Risk analysis should be undertaken to evaluate *biosecurity* threats and ensure the plan addresses *risks* appropriately and efficiently.

#### **General principles**

- 4) Biosecurity measures to address identified *disease risks* should be evaluated based on their potential effectiveness, initial and ongoing costs
- 5) Management practices should be integrated into the *aquaculture establishment*'s operating procedures and training on these procedures
- 6) A routine review schedule of the biosecurity plan and identified triggers for ad hoc review must be determined Third party audit may be required where recognition of the biosecurity measures.

#### **Biosecurity plan development**

#### 1) Development of a *biosecurity plan*

a) objectives and regulatory requirements for the biosecurity plan

*b)* information about the *aquaculture establishment* including the layout of buildings and production units, and maps showing major movements of *aquatic animals*, *aquatic animal products* and waste, water, *feed* and fomites (including staff, equipment and *vehicles*)

c) the potential pathways for entry of *pathogenic agents* into, spread within or release from the *aquaculture establishment* 

d) a risk analysis, including determining the major disease hazards to the aquaculture establishment

e) the mitigation measures that have been determined to address identified risks

#### **Biosecurity plan development**

#### 1) Development of a *biosecurity plan*

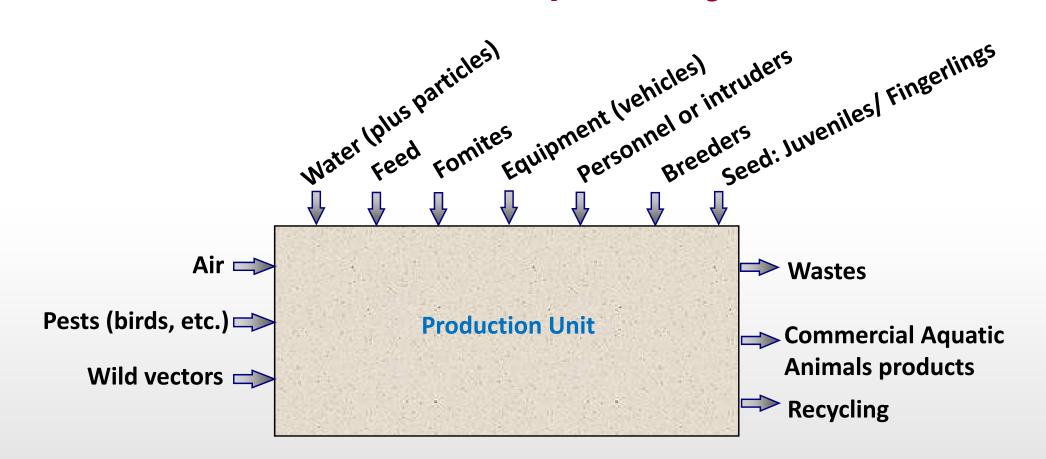
f) emergency procedures in the event of a *biosecurity* failure
g) standard operating procedures required to support implementation of the mitigation measures, emergency procedures and the training requirements of personnel
h) internal and external communication procedures, and roles and responsibilities of personnel
i) monitoring and audit schedule
j) performance evaluation.

#### **Biosecurity plan development**

#### 2) Key components of a *biosecurity plan*

- a) Standard operating procedures (SOPs)
- b) Documentation and record keeping
- c) Emergency procedures (early detection, contingency plan, etc.)
- d) Health monitoring (including surveillance)
- e) Routine review and auditing

## **Transmission pathways**



## **Overview of Steps in Risk Management**

- Risk assessment
  - Requires perfect knowledge of hazard(s): perfect knowledge of the pathogen, diagnostic tools & surveillance, pathways.
  - Determine if the risk is acceptable or unacceptable
- Option evaluation
  - Identifies and evaluates possible actions to reduce the risk
- Implementation
  - applies the selected action(s)
- Monitoring & Review
  - audits to ensure intended results are achieved

## Knowledge of the hazard and risks


- Information on pathogens
  - OIE and Scientific References
  - Diagnostic Laboratories
- Specific transmission pathways
  - To be clearly determined for each pathogen
  - Depending on the Aquaculture Systems used
- Risk evaluation
  - Requires application of precise method
- Biosecurity Plan adapted to specific Aquaculture system
  - Adapted to identified risks

## Reference documents and bibliography

- Aquatic Code: <u>http://www.oie.int/en/standard-setting/aquatic-code/access-online/</u>
- Aquatic Manual: <u>http://www.oie.int/en/standard-setting/aquatic-manual/access-online/</u>
- Reference Laboratories: <u>http://www.oie.int/en/scientific-</u> <u>expertise/reference-laboratories/list-of-</u> <u>laboratories/</u>



## Reference documents and bibliography



and Biosecurity program recommendations

ňР

#### Profusion of good quality information, available for free

World Organisation for Animal Health · Protecting animals, Preserving our future | 13

## The Risk Analysis Framework



Risk Assessment is subjective by essence. A method to quantify risk is interesting to prioritize actions to be taken.

ňР

## The Risk Analysis Framework



- Keywords
  - Continuous improvement
  - Remain humble in front of nature



## **Risk Management**

"What can be done to reduce either the likelihood or the consequences of its going wrong?"

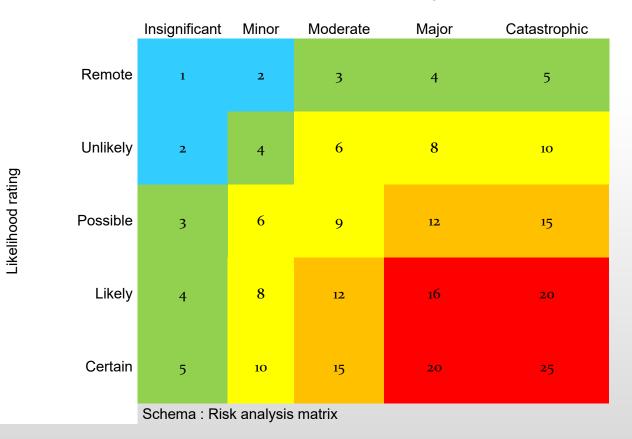
- What can we do to reduce the risk to an acceptable level?
- The process of deciding upon, evaluating & implementing measures to effectively manage risk

## **Risk Analysis/Assessment**

- Compares the estimated risk with the Appropriate Level of Protection (ALOP) to determine if the risk posed by the hazard is acceptable
- "Acceptable Level of Risk" is the inverse of ALOP.
- Very high ALOP = Very low ALOR Because risk analysis calculates the level of

risk, ALOR is used in Risk Evaluation.

## **RISK ANALYSIS**



Consequence rating

## **Risk Descriptors**

### **Likelihood rating**

Notation	Descriptor
	Never heard of, but not impossible here (occurs less than once in 20
Remote (1)	years)
	May occur here, but only in exceptional circumstances –
Unlikely (2)	occurs more than once in 20 years
	Clear evidence to suggest this is possible in this
Possible (3)	situation – occurs more than once in 3 years
	It is likely, but not certain, to occur here – occurs more
Likely (4)	than once in 2 years (>50%)
Certain (5)	It is certain to occur – occurs every year

### **Consequence rating**

Notation	Descriptor			
Insignificant (1)	Impact not detectable or minimal			
	Impact on farm productivity limited to some production			
Minor (2)	units or short term only			
	Widespread impact on farm productivity due to increased			
Moderate (3)	mortality or decreased performance			
	Considerable impact on farm production resulting in			
Major (4)	serious supply constraints and financial impact			
Catastrophic (5)	Complete depopulation of the farm and possibly barriers to resumption of production			

### **Assessment of disease consequences**


		Consequence rating				
		Insignificant	Minor	Moderate	Major	Catastrophic
	Remote	1	2	3	4	5
Likelihood rating	Unlikely	2	4	6	8	10
	Possible	3	6	9	12	15
	Likely	4	8	12	16	20
	Certain	5	10	15	20	25
Schome : Dick analysis matrix						

Schema : Risk analysis matrix

Risk level (ALOR)	Explanation and management response		
1–2 Negligible	Acceptable level of risk. No action required.		
3–5 Low	Acceptable level of risk. On-going monitoring may be required.		
6–10 Medium	Unacceptable level of risk. Active management is required to reduce the level of risk.		
12–15 High	Unacceptable level of risk. Intervention is required to mitigate the level of risk.		
16–25 Extreme	Unacceptable level of risk. Urgent intervention is required to mitigate the level of risk.		

Oie

## Types of aquaculture production systems



World Organisation for Animal Health · Protecting animals, Preserving our future | 21

## Types of aquaculture production systems

*Aquatic animals* are produced in different categories of production systems, based on the capacity to treat water entering and exiting the system, and the level of control of *aquatic animals* and *vectors*.

- Open systems
- Semi-open
- Semi-closed
- Closed

# *Aquatic animals are* produced in different categories of production systems, based on the capacity to treat water entering and exiting the system, and the level of control of *aquatic animals* and *vectors*.

#### Open systems

Open *aquaculture* production systems : no control of water, environmental conditions and animals. May include stock enhancement of wild populations. Not considered further.

Semi-open

Not possible to have control of water entering or exiting the system, or of environmental conditions. Some aquatic animals and vectors may also enter and exit the system. Examples: net pens in natural water bodies and mollusc *aquaculture*, either suspended in the water column or on the ocean floor.

Semi-closed

Some control of water entering and exiting the system and of environmental conditions. *Aquatic animals* and *vectors* may be prevented from entering and exiting the system; Limited control to prevent the entry or exit of *pathogenic agents*. Examples: ponds, raceways, enclosed floating pens and flow through tanks.

Closed

Control of water entering and exiting the system can exclude *aquatic animals*, *vectors* and *pathogenic agents*. Examples: recirculating *aquaculture* production systems, production systems with safe water supply free from *pathogenic agents* or *aquatic animals* (e.g. ground water), or with high levels of treatment (and redundancy) of water entering or exiting the system

## Several aquaculture production systems

### **Open aquaculture production systems**

No control of water, environmental conditions and animals.

May include stock enhancement of wild populations.

Not considered further.

### Semi-open aquaculture production systems

Not possible to have control of water entering or exiting the system, or of environmental conditions.

Some aquatic animals and vectors may also enter and exit the system.

Examples: **net pens** in natural water bodies and **mollusc** *aquaculture*, either suspended in the water column or on the ocean floor.



# Open and semi-open aquaculture production systems: mollusc culture



## Types of aquaculture production system: Open and semi-open



# Open and semi-open aquaculture production systems: Net Pen farms



World Organisation for Animal Health · Protecting animals, Preserving our future | 27

# Open and semi-open: possible improvements in biosecurity?





Based on catchment/bay, national, regional sanitary policy and physical distance between aquaculture establishments



#### Intensive farms or net pens regrouped in a same zone can easily autocontaminate









World Organisation for Animal Health · Protecting animals, Preserving our future | 29

## Types of aquaculture production system

### Semi-closed aquaculture production systems

- Some control of water entering and exiting the system and of environmental conditions.
- Aquatic animals and vectors may be prevented from entering and exiting the system.
- Limited control to prevent the entry or exit of *pathogenic agents*.

Examples: ponds, raceways, enclosed floating pens and flow through tanks.

### **Closed aquaculture production systems**

Control of water entering and exiting the system can exclude :

- aquatic animals,
- vectors and
- pathogenic agents.

Examples: recirculating *aquaculture* production systems, production systems with safe water supply free from *pathogenic agents* or *aquatic animals* (e.g. ground water), or with high levels of treatment (and redundancy) of water entering or exiting the system



# Semi-closed aquaculture production systems: are the infection sources excludable or not ?



### But what about the other ponds and vectors around ? All efforts could be ruined if not shared by other farmers.



Long Hòa

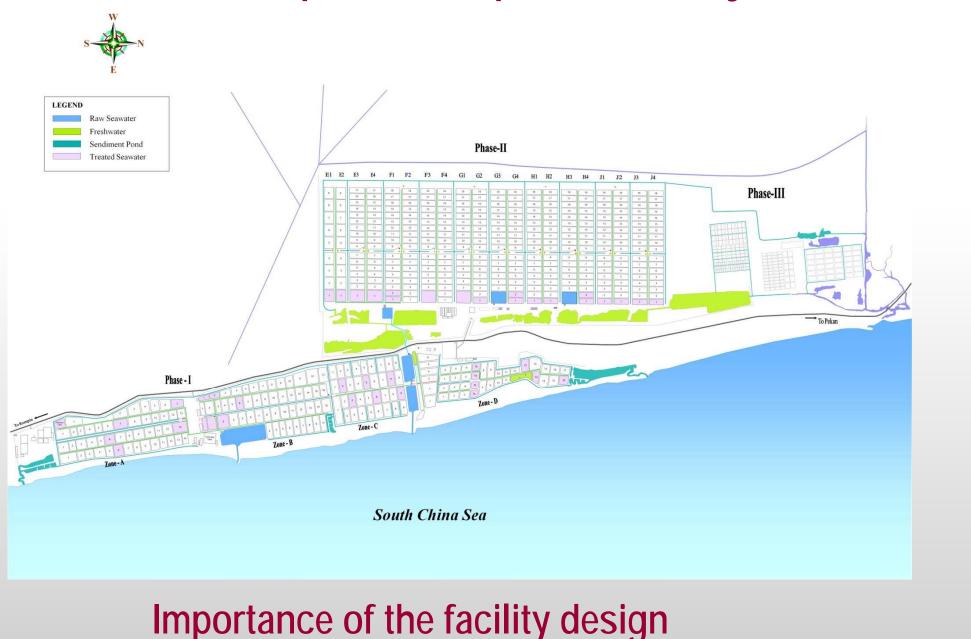
© 2010 Mapit © 2010 Europa Technologies Image © 2010 DigitalGlobe © 2010 Google 0\*44'41 72" N = 105\*18'58 38" E = elev

adery Date: Eeh 1 2007

Ev

@2009

### Semi-closed aquaculture production systems



#### Oie

World Organisation for Animal Health · Protecting animals, Preserving our future | 33

# Open and semi-open: possible improvements in biosecurity?



Enclosed floating pens: switch to semi-closed aquaculture production system



# Semi-closed aquaculture establishments: possible improvements in biosecurity?



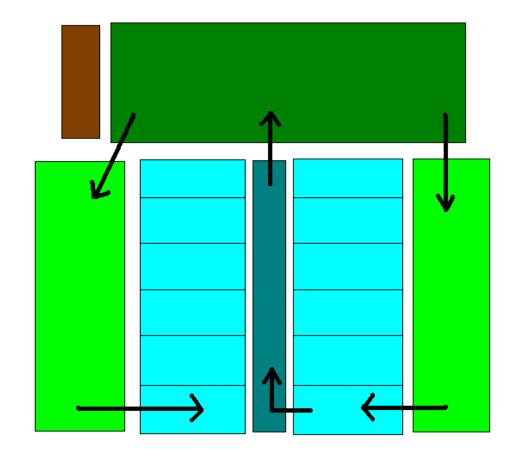
## Based on better control of animals, water and vectors

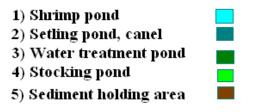


# Semi-closed aquaculture establishments: possible improvements in biosecurity?



# Water recirculation or no water exchange protocols





1) The used water from shrimp pond will be transferred to setling pond.

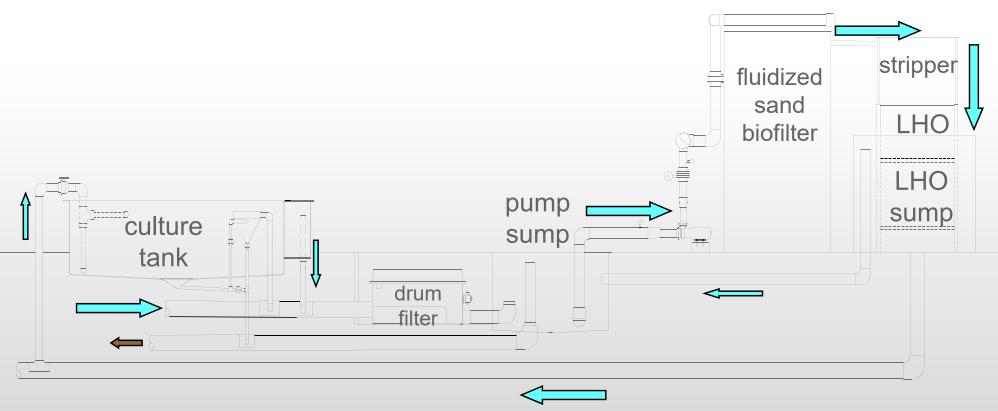
2) Setling pond, the water will be gradually transferred to water treatment pond giving it enough time for the solid to settle out.

3) Water treatment pond, we used many type of fish such as Tilapias, Catfish and Carp to natually clean the sediments from water.

4) Then the water will be transfer back to stocking pond for re-use.

5) After harvesting, all ponds are drained and dried. After drying, the top 3 inches of the pond's bottom will be scraped off. The scrapings are then transfer to a fully contained sediment holding area.

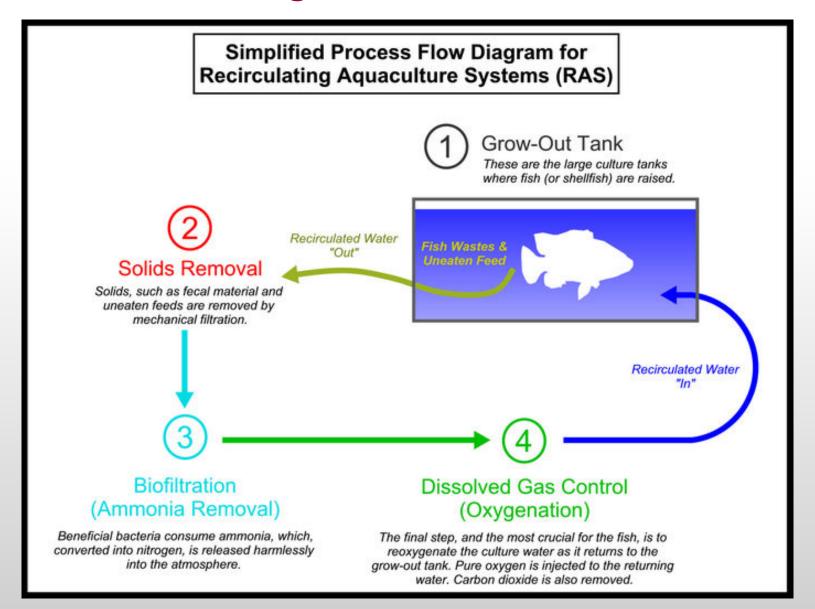
### Pathogen exclusion from water through disinfection Ozone Transfer, here in Recirculation Systems



(courtesy of PRAqua Technologies)



## Pathogen exclusion from water through recirculation



#### **Closed facilities based on recirculation**







#### Alternatives ? An indoor grow out phase





**)ie** 











## Aquaculture production systems based on recirculation



## Aquaculture production systems based on recirculation



Ъř

#### CONTROL OF TRANSMISSION PATHWAYS

ANIMALS



### **Control of transmission Pathways**

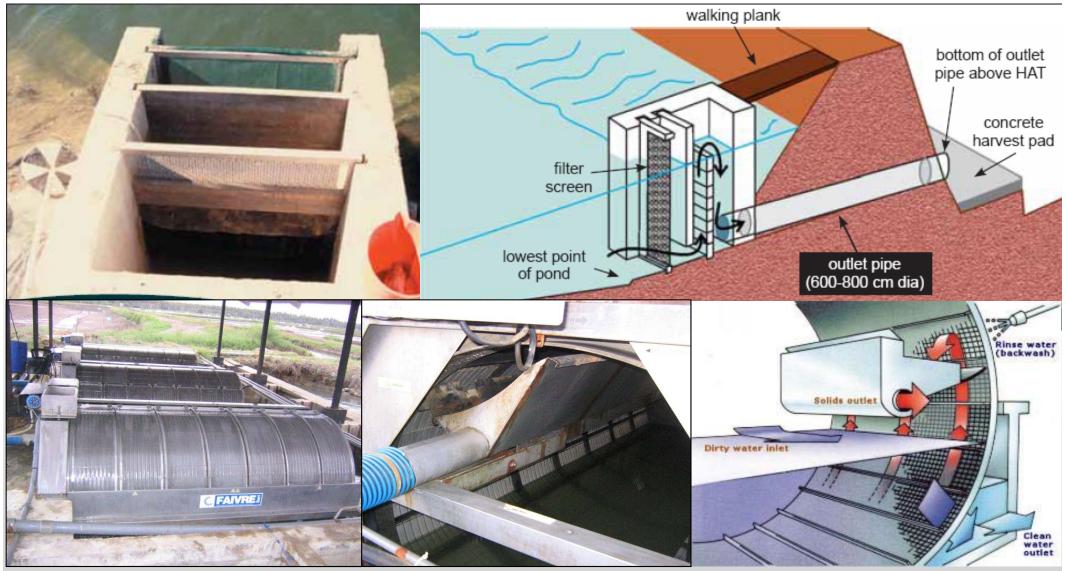
- Animals reared
  - National/Regional Policy
  - Legislations
  - Diagnostic tools
  - National surveillance
  - Zonation
  - Compartmentalization, « Specific Pathogen Free » animals

#### CONTROL OF TRANSMISSION PATHWAYS

WATER TREATMENT




# Pathogen exclusion from water through filtration



### Filter Bags Farm Supply Canal/Reservoir (Texas)



### Filter Bags Farm Supply Canal/Reservoir (Mexico)





# Pathogen exclusion from water through filtration





Technologies available for low water flows (hatcheries, Nucleus Breeding Centers, in-door recirculated growout).

Seawater intake, reservoir & chlorine gas - Malaysia We have been to be

## Pathogen exclusion through water disinfection (physical or chemical )





#### CONTROL OF TRANSMISSION PATHWAYS

#### **PROTECTION AGAINST VECTORS**



#### Menaces: throwings & feces




#### **Bird control options**



Oie

#### **Bird exclusion devices**





#### **Bird exclusion devices**



#### **Vector exclusion devices**



Limited possibilities to stop natural transmission (crustaceans, fish, birds, mammals, etc.) Vector exclusion in typical intensive ponds

Oie

#### CONTROL OF TRANSMISSION PATHWAYS

#### PROTECTION AGAINST PATHOGEN INTRODUCTION THROUGH OTHER PATHWAYS



## Improvement of biosecurity for other potential pathways: vehicules, fomites, persons







CONTROL OF TRANSMISSION PATHWAYS

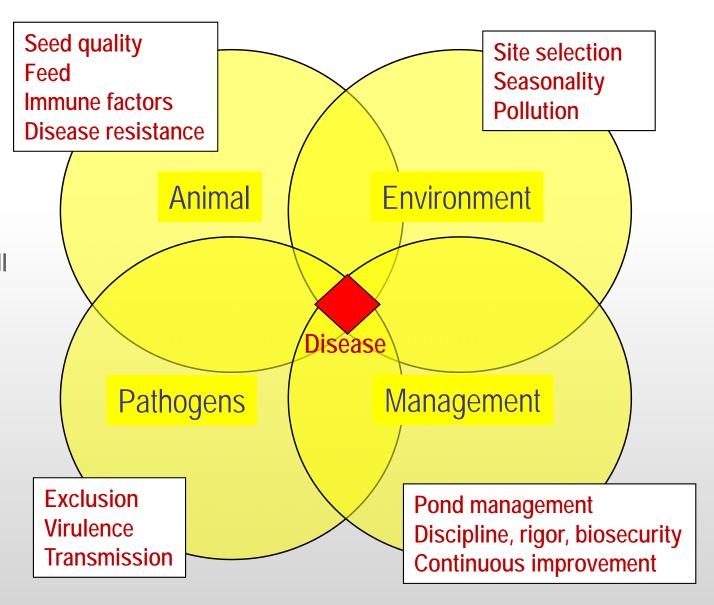
#### **IMPORTANCE OF MANAGEMENT IN BIOSECURITY**

The devil is in the details !

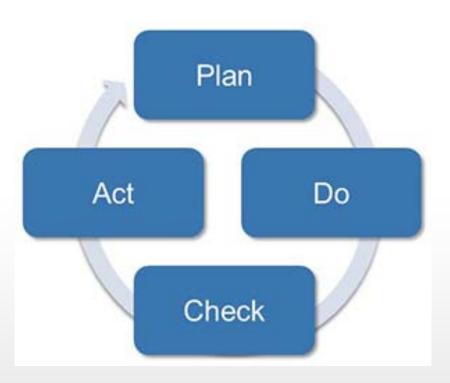


#### **Management requirements**

□ Why ? The interlink and combined effect of all these aspects is critical. Overall success of all these issues largely dependent on manpower management.



#### **Management requirements**



□ Standard Operating Procedures, records for critical points (based on HACP model).

□ Specific training procedures adapted to local culture.

□ Continuous monitoring

ňР

□ Continuous improvement (Deming's wheel)

# Management is key for team involvement in biosecurity

□ Routine biosecurity procedures: application, auditing

Monitoring and updating biosecurity plan: surveillance, continuous monitoring and improvement

□ Contingency plan (including simulation exercises)

- ✓ Early detection
- ✓ Quarantine
- ✓ Emergency harvests
- ✓ Destruction
- ✓ Fallowing

Objectives: no persistence of pathogen, limited to null diffusion in the environment

Oie

### **Emergency harvests**



Oie

World Organisation for Animal Health · Protecting animals, Preserving our future | 70

### **Destruction and disposal**



### Fallowing Aquaculture Farms



# What could be the role of focal points for biosecurity improvement in aquaculture?

- 1. Can promote and contribute to biosecurity SOPs implementation.
- 2. Can be part of national, regional, or international biosecurity programs (NACA, FAO or OIE).
- 3. Can help implement compartments (OIE definition) or zones with the stakeholders he is responsible for:
  - a) "Compartment" is applied to an animal subpopulation defined according to biosecurity practices. It contains one or more establishments where animals are under a common biosecurity management clearly defined, containing an animal subpopulation with a defined health status with respect to a disease (s) specific (s) to which you have applied measures of surveillance, control and biosecurity according to international trade rules.
  - b) The compartment biosecurity must be ensured, even in cases where the threat is coming from wild fauna.
  - c) Compartments are established by private companies but audited and supervised by Official Veterinary authorities
  - d) It can be marketed even though the country or region are not free from disease (preserving access to foreign markets).

### Take home messages

- Common principles of all biosecurity plans (please refer to biosecurity chapter in OIE Aquatic Code)
- Needs to start with a risk assessment
- Many examples of biosecurity, depending on aquaculture production systems, diseases to be addressed and specificities of the establishment. Necessity for operators and Competent Authority to be aware of all options.
- Importance of the management and continuous improvement in the day to day routine and implementation of contingency plans

## Thank you for your attention!